SPANISH ASSOCIATION OF NFP TEACHERS

Member of EIFLE (European Institute for Family
Life Education)

www.renafer.org

INFLUENCE OF TAMOXIFEN ON THE BIOLOGICAL MARKERS OF FERTILITY: A CASE SERIES OF SYMPTOTHERMAL CHARTING

Authors: Lopez-del Burgo C¹, Cardero de la Puente C², Durango L², Alsina G², Vela A³, de Irala J¹, Menarguez M^{2, 4}

Affiliations: ¹ Preventive Medicine and Public Health & Institute for Culture and Society. University of Navarra. Spain, ² Renafer (Spanish Association of Natural Family Planning Teachers), ³ S. Juan de Dios Hospital, Barcelona, Spain, ⁴ School of Medicine, S. Pablo CEU University, Spain.

Email contact: cldelburgo@unav.es

THE TAMOXIFEN:

- It is a selective estrogen receptor modulator for treatment of invasive breast cancer (+ER) after surgery, radiation/chemotherapy and for preventing invasive breast cancer in women at high risk
- Effects:
 - > Breast tissue: anti-estrogenic
 - > Uterus and ovary: estrogenic properties
 - Endometrial hyperplasia, polyps
 - Ovarian cysts
 - Cervix: anti-estrogenic?



Pregnancy is not recommended while taking Tamoxifen (TMX)

- > Embryo may be damaged
- > Breast cancer progression, due to pregnancy hormones
- > Is it Natural Family Planning an option for women taking TMX?

OBJECTIVE: We present a case series of symptothermal charting from women with breast cancer taking Tamoxifen in order to clarify its effects on fertility indicators. Additional tests were done to confirm fertility status in some cycles (hormonal tests, LH test, ovarian ultrasound, mucus characterization with microscopy). Figure 1 shows a typical symptothermal chart.

Case 1:

- 45 years old, 6 children. Teacher and user of NFP.
- · Breast cancer treated with surgery and radiation.
- Normal symptothermal charts before treatment with TMX.
- Charts during 3-years TMX treatment mainly showed:
 - > Lengthening of cycles, shortening of menstruation
 - > Biphasic temperature pattern (ovulation confirmed with LH+)
 - > Some persistent follicles
 - Decrease or lack of cervical mucus. (Figure 2)

Case 2:

- 33 years old, 1 child. Teacher and user of NFP.
- Breast cancer treated with surgery, chemotherapy and radiation.
- Normal charts before TMX.
- Charts during 5-years TMX treatment showed similar changes as case 1.

Case 3: (Figure 3)

- 44 years old, 6 children.
- · Breast cancer treated with surgery and radiation.
- Charts during TMX treatment showed:
 - > Anovulatory and ovulatory cycles
 - > Abnormal mucus and temperature pattern progression (Figure 3)

Case 4:

- 40 years old, 3 children. User of NFP.
- Breast cancer treated with chemotherapy, surgery and radiation.
- Charts during chemotherapy showed infertility, confirmed by US and hormonal tests.
- During TMX treatment:
 - > Cervical mucus was missing (temperature not recorded) (Figure 4).

Case 5:

- 41 years old, 2 children. User of NFP.
- Breast cancer treated with surgery, chemotherapy, radiation and TMX.
- Amenorrhea from the 3rd cycle of chemotherapy. Charts during TMX treatment showed:
 - > Infertility, confirmed by US and hormonal tests.
 - > Cervical mucus pattern was altered, with dry sensation at vulva (Figure 5).

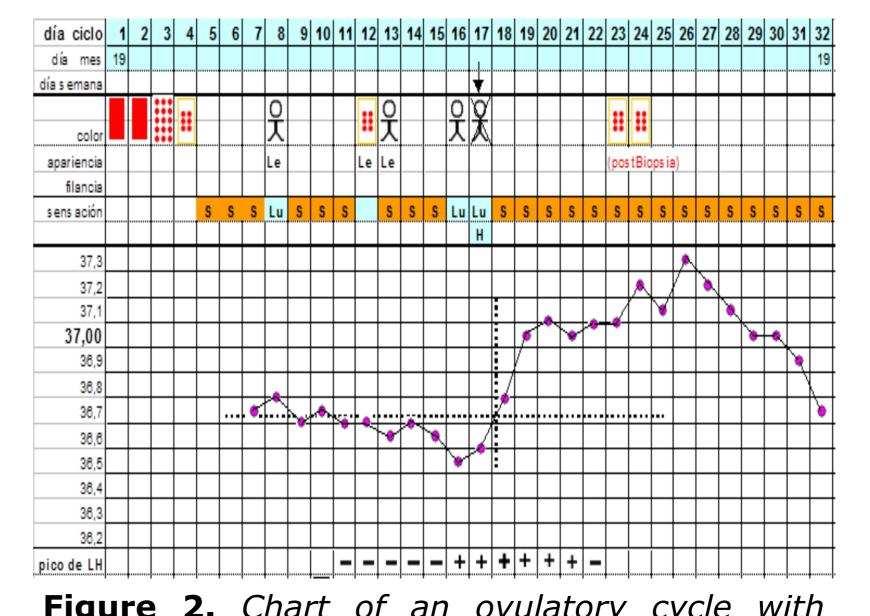
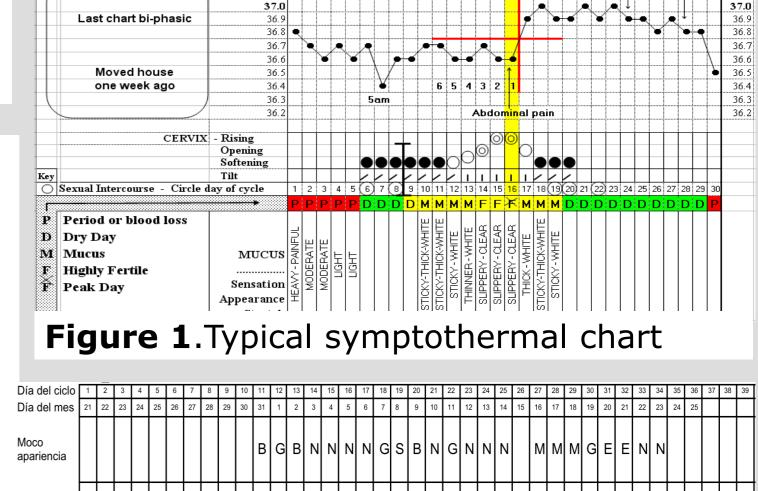


Figure 2. Chart of an ovulatory cycle with abnormal cervical mucus pattern (Le=milky, S=dry, Lu=lubricative, pico de LH=LH peak)



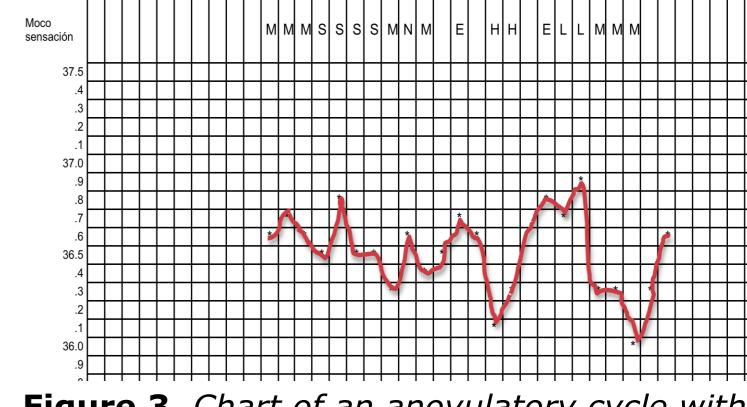


Figure 3. Chart of an anovulatory cycle with abnormal temperature and cervical mucus pattern (M=wet, S=dry, H=humid, L=lubricative, B=white, N=no mucus, G=tacky, E=elastic)

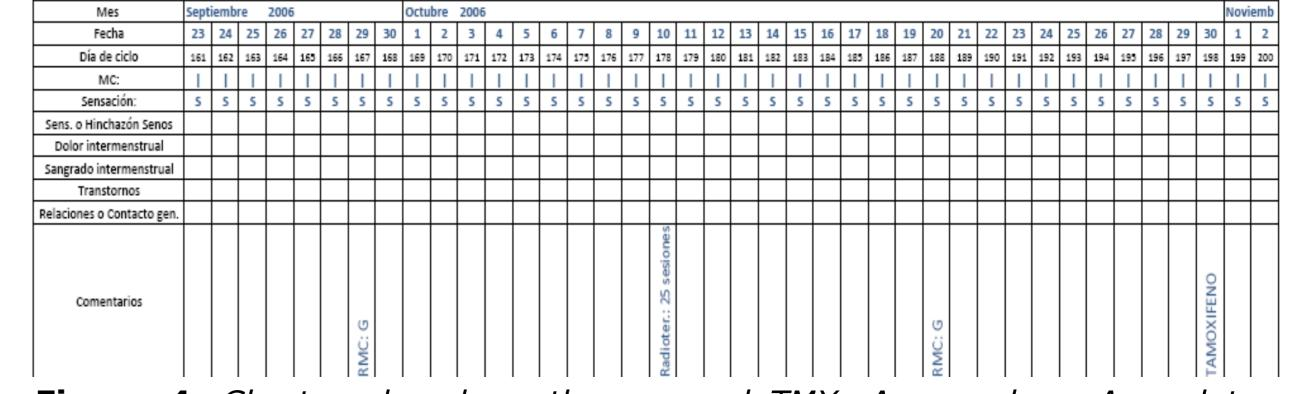


Figure 4. Chart under chemotherapy and TMX. Amenorrhea. Anovulatory cycle, lack of cervical mucus (S=dry sensation)

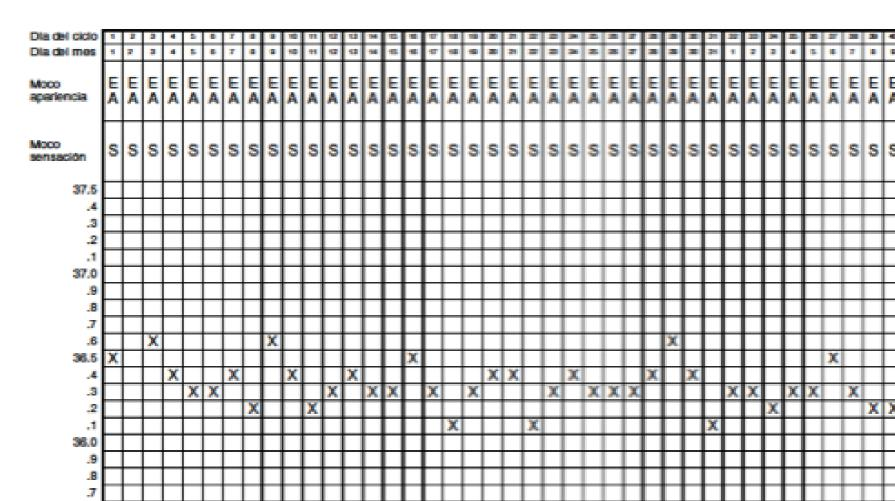


Figure 5. Chart of anovulatory cycle with abnormal temperature and cervical mucus pattern (E=elastic, A=yellow, S=dry sensation)

CONCLUSION

- During treatment with TMX:
 - > Cervical mucus is diminished or missing, even in ovulatory cycles. Peak day cannot be identified.
 - > In ovulatory cycles, other fertility indicators (temperature, cervix) are not altered.
 - > Additional tests to confirm fertility status can be used if in doubt.
- Women taking TMX can use NFP to avoid pregnancy, but rules of the symptothermal method concerning indicators other than mucus (temperature, Döring rule, palpation of the cervix) must be strictly followed.

